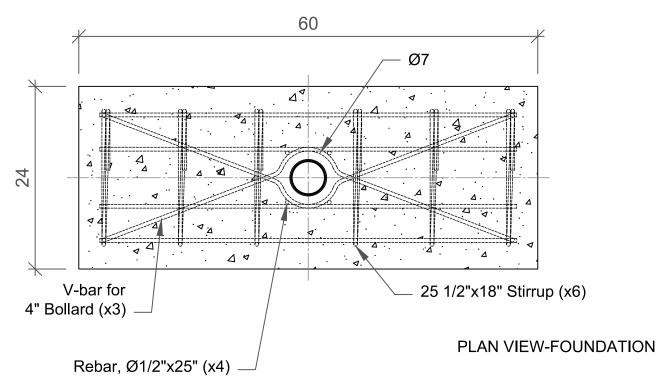



1-800-BOLLARDS

The Bollard Experts

SELECT DESIRED MATERIAL: (4" NOMINAL SIZE)							
FCSCT4040 SCH 40 STAINLESS STEEL							
FCSCT04040 SCH 40 ASTM A-53 CARBON STEEL							
SELECT DESIRED STAINLESS STEEL BOLLARD FINISH: POLISHED #4 FINISH							
AS SPECIFIED							
SELECT DESIRED CARBON STEEL BOLLARD FINISH:							
POWDER COAT RAL #							
SELECT DESIRED STAINLESS STEEL BOLLARD MATERIAL:							
☐ TYPE 304 ☐ TYPE 316							
SELECT DESIRED BOLLARD CAP STYLE: D DOME (SHOWN) STANDARD FLAT							
□ \(\) SLOPED							
LENS SELECTION CLEAR FROSTED							
☐ INTERNAL FROSTED ☐ PARACLINE SILVER ☐ PARACLINE WHITE ☐ LOUVER GREY ☐ LOUVER WHITE ☐ LOUVER WHITE							
WATTAGE SW 16LEDS 100MA INTERNAL FROSTED 8W 16LEDS 175MA 12W 16LEDS 250MA							
CCT C COOL N NEUTRAL W WARM							
VOLTAGE ☐ A 120-277VAC ☐ E 120V LOUVER							

	COMMEN	TS	
SPEC	IFICATIONS.		
	HT: 36" ETER: 4.50"		
	_ THICKNESS: (





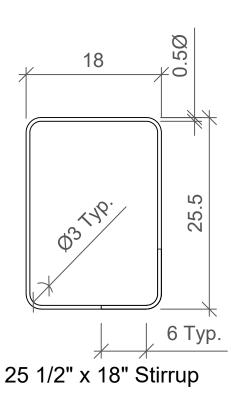
DOME (SHOWN) STANDARD FLAT


SLOPED

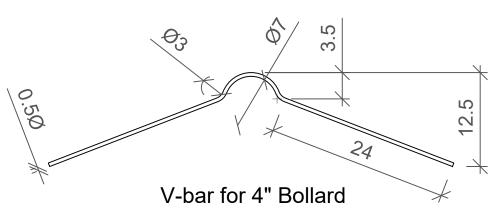
1-800-BOLLARDS

The Bollard Experts

SELECT DESIRED MATERIAL (4" NOMINAL SIZE)	L:							
FCSCT4040 SCH 40 STA	FCSCT4040 SCH 40 STAINLESS STEEL							
FCSCT04040 SCH 40 AS	TM A-53 CARBON STEEL							
SELECT DESIRED STAINLESS FINISH:	S STEEL BOLLARD							
☐ POLISHED #4 FINISH☐ AS SPECIFIED	_							
SELECT DESIRED CARBON S FINISH:	STEEL BOLLARD							
☐ POWDER COAT RAL # ☐ AS SPECIFIED								
SELECT DESIRED STAINLES	S STEEL BOLLARD							
☐ TYPE 304 ☐ TYPE 316								
SELECT DESIRED BOLLARD	CAP STYLE:							
D DOME (SHOWN)								
☐ ☐ STANDARD FLAT								
☐ ☐ SLOPED								
LENS SELECTION	CLEAR							
CLEAR								
FROSTED								
☐ INTERNAL FROSTED	FROSTED							
☐ PARACLINE SILVER ☐ PARACLINE WHITE								
☐ LOUVER GREY								
LOUVER WHITE								
WATTAGE INTERN	NAL FROSTED							
☐ 5W 16LEDS 100mA								
☐ 8W 16LEDS 175mA ☐ 12W 16LEDS 250mA								
Поот								
☐ COOL	ARACLINE							
☐ NEUTRAL								
WARM								
☐ VOLTAGE ☐ 120-277VAC								
120V	LOUVER							







DOME (SHOWN) STANDARD FLAT







		SERIES NUMBER	XX-S060-XX	CAGE CODE	SEE	DRAVING NUMBER	
		PRODUCT FAMILY	10 MPH CRASH TESTED	6NQJ8		4" CT REMOVABLE	
		PRODUCT CLASS	STANDARD OR CUSTOMER DEFINED	DRAWN BY:		DRAVING REV	
		PRODUCT LINE	BOLLARD	CHECKED BY:		SHEET: 1 DF 1	
APPLICATION		PREBUCT SUB LINE	REMOVABLE	APPROVED BY: RELEASE DATE		RELEASE DATE	
		1 000 DD	LLARDS, Inc.	TITLE			
NEXT ASSY	USED DN	1-800-BL					
		Irvine, CA	BOLLARD, CT REMOVABLE				
		PHONE: 1-80					
			191800BCILLARDS.COM				