
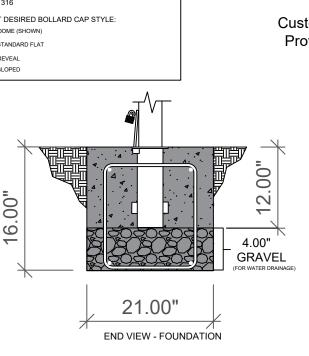
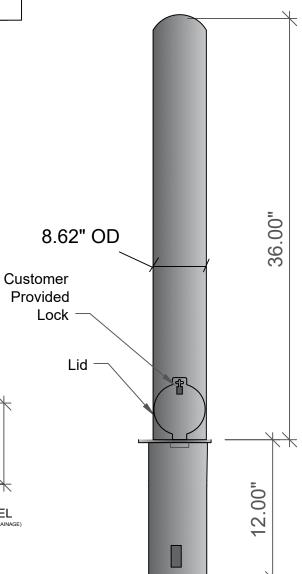

1-800-BOLLARDS

The Bollard Experts



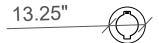


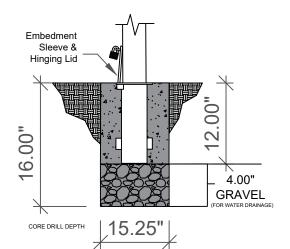




SPECIFICATIONS

HEIGHT: 36"
DIAMETER: 8.62"
WALL THICKNESS: 0.280" SCHED 40





CORE DRILL MINIMUM DIAMETER

DOME (SHOWN) STANDARD FLAT









		SERIES NUMBER:	XX-2060-XX	CAGE CODE	SIZE	DRAVING NUMBER
		PRODUCT FAMILY	FIXED BOLLARD	6NQJ8		6in Cutsheet Size A - R1
		PREBUCT CLASS	STANDARD OR CUSTOMER DEFINED	DRAWN BY:		DRAVING REV
		PRODUCT LINE	BOLLARD	CHECKED BY:		SHEET: 1 OF 1
APPLICATION		PRODUCT SUB LINE	PADLOCK REMOVABLE	APPROVED BY:		RELEASE DATE:
		1-800-BOLLARDS, Inc.		TITLE		
NEXT ASSY	USED ON	10 Hughes	BOLLARD, PADLOCK REMOVABLE			
		Irvine, CA				
		PHONE: 1-80				
			021800BDLLARDS.CDM			

2. DO NOT SCALE DRAWING.
3. THIS DRAWING IS INTENDED FOR USE BY ARCHITECTS, ENGINEERS, CONTRACTORS, CONSULTANTS AND DESIGN PROFESSIONALS FOR PLANNING PURPOSES ONLY. THIS DRAWING
4. ALL INFORMATION CONTAINED HEREIN WAS CURRENT AT THE TIME OF DEVELOPMENT BUT MUST BE REVIEWED AND APPROVED BY THE PRODUCT MANUFACTURER TO BE